

The BCL<sup>™</sup> System by BrainLit – an intelligent lighting solution mimicking natural daylight indoors for human wellbeing

# **PRODUCT SPECIFICATION**

# EMBLA Ceiling Panel 60x60



# SOLUTION DESCRIPTION

## PRODUCT DESCRIPTION

BrainLit Embla, a 24/7 Tunable white ceiling panel, that provides the right light around the clock. By dynamically adjusting the color temperature anywhere between ice blue white (7300K) to blue deprived warm white (1600K), you can transform the ambience of a room and promote the circadian alignment day and night thanks to the impressive DER range of 18% to 108%.

The luminaire embraces the black body curve, dims smoothly to 0,1% and provides up to 4000lm. The low CCT, high CRI white ensures comfortable blue deprived light to relax or work in during nighttime.

## AREAS OF USE (examples)

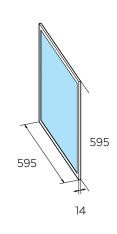
Office	High Value Offices / High Risk Offices / Meetings & Seminar Rooms
Industrial	High Value Manufacturing / High Risk Operations / Control Rooms
Education	Conference Centres / Class Rooms
Hospitality	Customer Interaction Centres / Receptions / Conference Rooms / Premium Room Settings / Terminals / Lounges
Healthcare	Surgical Theaters / Sterile Processing Dep. / Intensive Care Units / Wards-Long Term Care / Dialysis Centres
Residential	Nursing Homes / Elderly Care / Luxury Room Settings

# MEASUREMENTS / PACKAGING

Weight (kg)	4,0			
Size LxWxH (mm)	595x595x14			
Diameter (mm)	N/A			
Box quantity	4			
Boxed size LxWxH (mm)	745x255x655			
Boxed weight (kg)	19,7			

## MARKET AVAILABILITY

**EMEA** EU





Light source type	LED
LED color temperature	1600K~7300K
Color rendering	CRI/Ra >90
Lumen output	4000lm
mDER range	18%-108%
Beam angle	110°
Dimming range	0.1%-100%
Flicker handling	$P_{st}^{LM} \leq$ 1, SVM $\leq$ 0,4, IEEE 1789 comp.
Lifetime	0.81 (LLMF 50 000h)
	83 000h (L70B50)

## **POWER PROPERTIES**

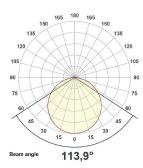
Rated input power	52W						
Efficacy*	76 lm/W						
Supply voltage range	220-240	V					
Supply power frequency	50/60H	Z					
Maximum circuit breaker loading (no of luminaires):	@230V					C13 27	C16 33
DALI device type	1x DT8 +	1x D	Г6				
DALI address usage	2						
DALI-2 compliant	Yes						
Power and DALI connector	WAGO V	VINST	TA®. (	Cable	e leng	th 1,5	m

#### **MECHANICAL PROPERTIES**

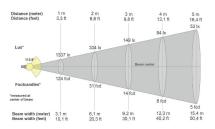
Colors	Anodized aluminum (Al)				
Material	Aluminum + PMMA				
Configuration	Edge lit panel for drop down ceiling				
Mounting	Recessed, surface or pendant using frame				
IP rating	44				
Certifications	CE				
Warranty	5 years				

# **TYPICAL CHARACTERIZATION** DATA

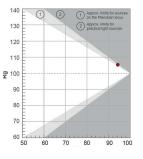
#### Light distribution



#### Beam description

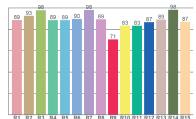


#### Color rendering TM-30



#### Color rendering CRI, (CIE 1931)

#### CRI: 91,7 (R1-R8)



\*At maximum intensity and CCT

This document contains information that is subject to change without notice. This document is solely intended for, and may only be used for, the purpose of providing luminaire products to the BrainLit BioCentric Lighting System. The performance indications for BrainLit products set forth in this document are based on, and conditioned on, the products being used solely in the BrainLit BioCentric Lighting System. However, this document shall not be deemed a product warranty, whether express or implied. The BrainLit product warranty is solely contained in the purchase agreement with each customer. This document is subject to BrainLit AB's copyright. No part of this document may be reproduced or transmitted in any form or by any means, or shared with any third party, without the prior written approval of BrainLit AB. BrainLit products may be protected by one or more patents and by copyright and design rights. "BrainLit" and "BioCentric Lighting" are registered trade marks of BrainLit AB. This document does not confer upon the recipient a license to any of BrainLit intellectual property rights.

+46 46-37 26 00 info@brainlit.com

www.brainlit.com

